

Yellowstone County Schools Weekly Report 05.17.2022 Week reviewed 05.08.2022-05.14.2022

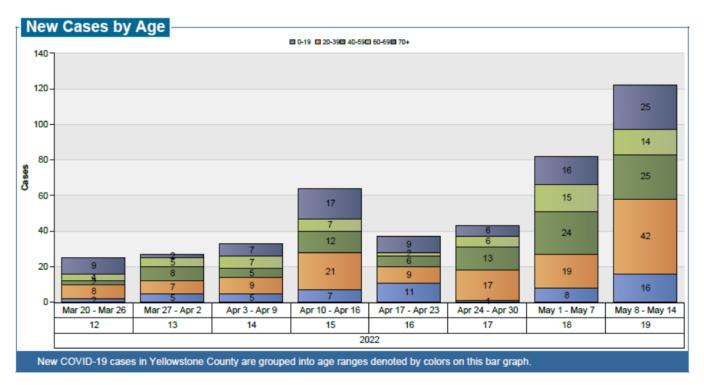
The Unified Health Command Medical Technical team, with representatives from Billings Clinic, St. Vincent Healthcare and RiverStone Health, **during the school year** makes weekly recommendations to education leaders about in-person instruction based on four major indicators. If three of the four indicators are red, a consideration of additional mitigation measures at the individual district, and/or school level, is recommended. Duration of recommendation depends on local factors.

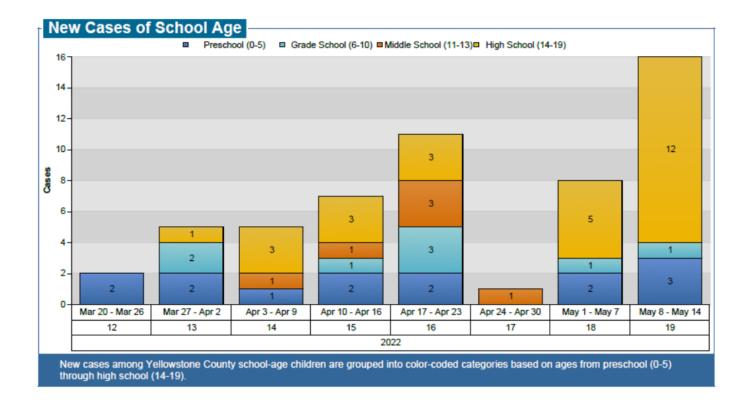
Current Recommendation: Green

Yellowstone County area schools are back in session. Information on the current situation continue to be reported weekly.

Indicators:

- 1. Capacity of Healthcare and Public Health: Green (Trending: Stable) Situation: Both healthcare systems have experienced a decrease in the volume of patients requiring hospitalizations from COVID-19. Hospitalizations still include both Yellowstone County residents and individuals from the surrounding region. Public Health has current public health staff who help with timely case investigation and contact tracing.
- 2. Weekly Case Mix: Increase in new cases in children under 19: **Green (Trending: Worse)**Situation: This past week (05.08.2022-05.14.2022) showed an increase in the proportion of new cases involving children under age of 19 and an increase in the *number* of new cases involving children compared to the previous week (05.01.2022-05.07.2022).

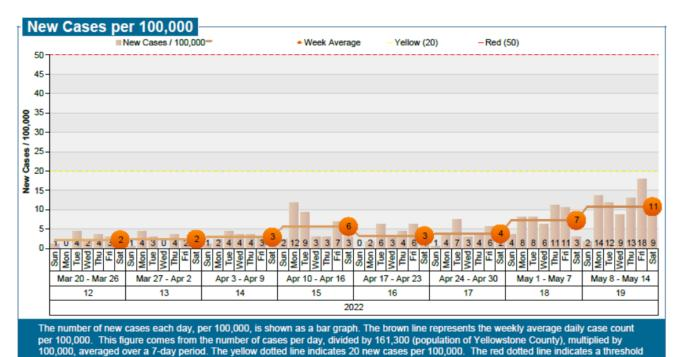




3. Weekly Average Daily Case Count per 100,000: **Green (Trending: Worse)**

Green <25; Yellow 25-49; Red >50 Currently: 11

Situation: This indicator was red due to eighteen weeks in a row of being over the threshold of 25 cases per 100,000 and changed to red in week 33 of 2020 and again (08.15.2021-08.212021 and 01.09.2022-01.15.2022). This past week (05.08.2022-05.14.2022) had an increase from the previous week (05.01.2022-05.07.2022). This indicator remains green this week. The Unified Health Command Medical Technical team updated case thresholds for 2022. The new thresholds are 20-49 new cases per 100,000 is in the yellow, or warning category and 50 or more new cases per 100,000 reflects a rate that is in the red category.



of 50 new cases per 100,000. The orange dot is the average of new cases per 100,000 for the previous 7-day period.

4. Weekly Unified Health Command Symptomatic test positivity rate: **Green (Trending: Worse)**Green <5; Yellow 5-10; Red >10 Currently: 13.7%

Situation: There was an increase in the positivity rate over this past week (05.08.2022-05.14.2022) compared to the previous week (05.01.2022-05.08.2022). ** Montana Department of Public Health and Human Services in longer supplying data to RiverStone Health for the overall positivity rate for all tests performed in Yellowstone County.**

