

Yellowstone County Schools Weekly Report 01.11.2022

Week reviewed 01.02.2022-01.08.2022

The Unified Health Command Medical Technical team, with representatives from Billings Clinic, St. Vincent Healthcare and RiverStone Health, **during the school year** makes weekly recommendations to education leaders about in-person instruction based on four major indicators. If three of the four indicators are red, a consideration of additional mitigation measures at the individual district, and/or school level, is recommended. Duration of recommendation depends on local factors.

Current Recommendation: Yellow

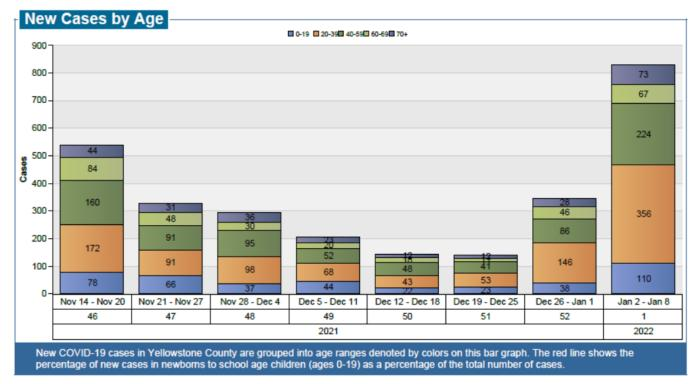
Yellowstone County area schools are back in session. Information on the current situation continue to be reported weekly.

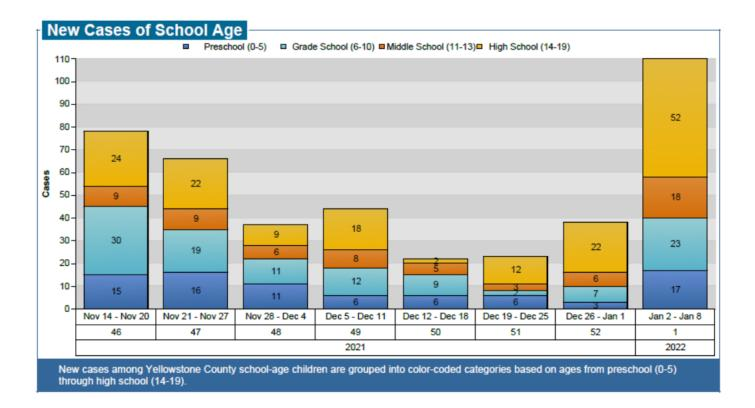
Indicators:

1. Capacity of Healthcare and Public Health: Yellow (Trending: Worse)

Situation: Both healthcare systems are starting to experience an increase in the volume of patients requiring hospitalizations from COVID-19. Hospitalizations still include both Yellowstone County residents and individuals from the surrounding region. Public Health has redeployed current public health staff and hired temporary personnel to help with timely case investigation and contact tracing.

 Weekly Case Mix: Increase in new cases in children under 19: Yellow (Trending: Worse) Situation: This past week (01.02.2022-01.08.2022) showed an increase in the proportion of new cases involving children under age of 19 and an increase in the *number* of new cases involving children compared to the previous week (12.26.2021-01.01.2022).

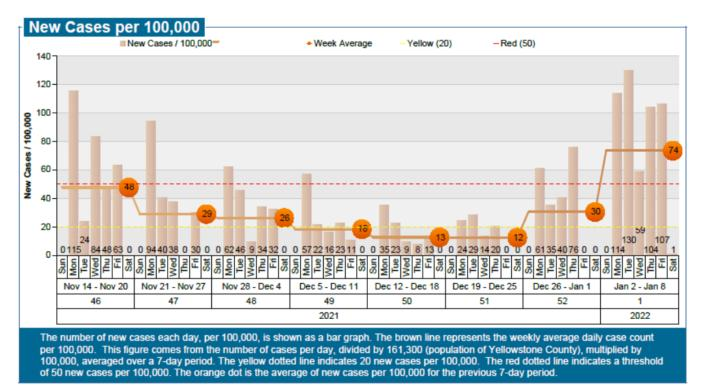




3. Weekly Average Daily Case Count per 100,000: Yellow (Trending: Worse)

Green <10; Yellow 10-25; Red >25 Currently: 74

Situation: This indicator was red due to eighteen weeks in a row of being over the threshold of 25 cases per 100,000 and changed to red in week 33 of 2020 and again (08.15.2021-08.212021). This past week (01.26.2021-01.08.2022) had an increase from the previous week (12.26.2021-01.01.2022). This indicator remains yellow this week. The Unified Health Command Medical Technical team updated case thresholds and for 2022. The new thresholds are 20 -49 new cases per 100,000 is in the yellow, or warning category and 50 or more new cases per 100,000 reflects a rate that is in the red category.

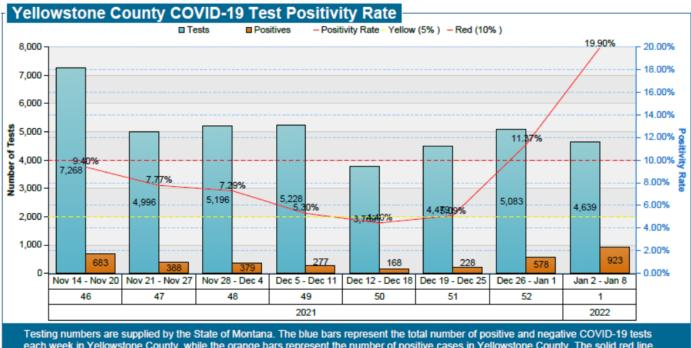


January 11, 2022

4. Weekly Yellowstone County test positivity rate: **Red** (Trending: Worse)

Green <5; Yellow 5-10; Red >10 Currently: 19.90%

Situation: There was an increase in the positivity rate over this past week (01.02.2022-01.08.2022) compared to the previous week (12.26.2021-01.01.2022). The positivity rate has been above the threshold for red ten weeks in a row until week (12.06.2020-12.12.2020) the week of (12.27.2020-01.02.2021) and again the week of (08.22.2021-08.28.2021) and (12.26.2021-01.01.20220. This indicator turns to red due to increase two weeks in a row.



Testing numbers are supplied by the State of Montana. The blue bars represent the total number of positive and negative COVID-19 tests each week in Yellowstone County, while the orange bars represent the number of positive cases in Yellowstone County. The solid red line indicates the weekly positivity rate, which equals the number of weekly positive tests divided by the total number of positive and negative tests conducted that week. The yellow dotted line indicates a positivity rate of 5%. The red dotted line indicates a positivity rate of 10%.







