

Yellowstone County Schools Weekly Report 08.10.2021

## Week reviewed 08.01.2021-08.07.2021

The Unified Health Command Medical Technical team, with representatives from Billings Clinic, St. Vincent Healthcare and RiverStone Health, **during the school year** makes weekly recommendations to education leaders about in-person instruction based on four major indicators. If three of the four indicators are red, a strong recommendation will be made to consider switching to distance-learning only. Duration of recommendation depends on local factors.

## Current Recommendation: Green

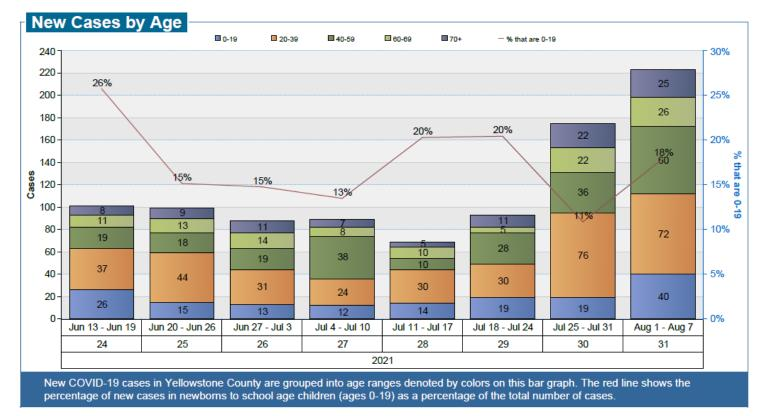
Yellowstone County area schools are out for summer break, however information on the current situation will continue to be reported.

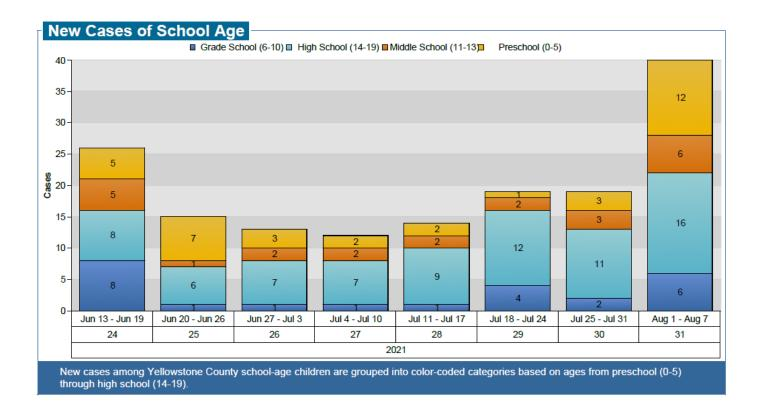
Indicators:

1. Capacity of Healthcare and Public Health: Green

**Situation:** Both healthcare systems are experiencing a rise in patients requiring hospitalizations from COVID-19. Hospitalizations still include both Yellowstone County residents and individuals from the surrounding region. There is surge capacity for inpatients, ICU patients, and ventilated patients. Public Health continues to have personnel for timely case investigation and contact tracing.

 Weekly Case Mix: Increase in new cases in children under 19: Green (Trending: Worse) Situation: This past week (08.01.2021-08.07.2021) showed an increase in the proportion of new cases involving children under age of 19 and an increase in the *number* of new cases involving children compared to the previous week (07.25.2021-07.31.2021).

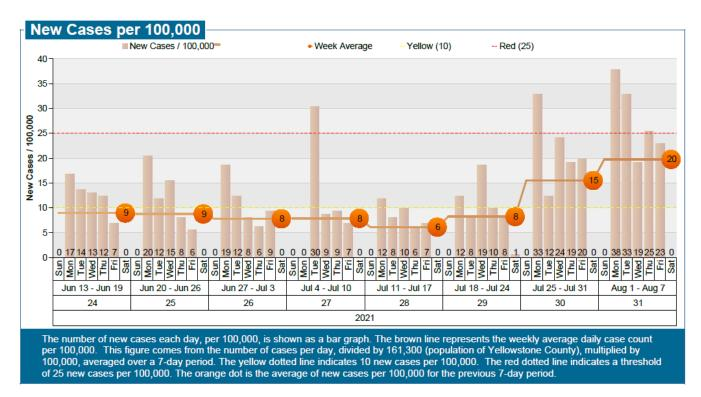




3. Weekly Average Daily Case Count per 100,000: Yellow (Trending: Worse)

## Green <10; Yellow 10-25; Red >25 Currently: 20

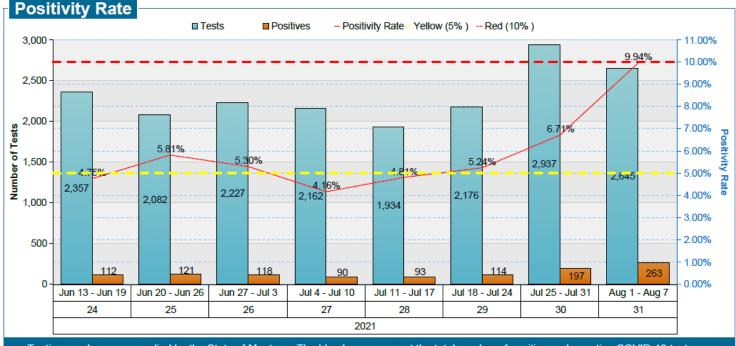
**Situation**: This indicator was red due to eighteen weeks in a row of being over the threshold of 25 cases per 100,000. This past week (08.01.2021-08.07.2021) had an increase from the previous week (07.25.2021-07.31.2021). This indicator remains yellow. At the end of MMWR Week 16 and going forward, new COVID-19 positive cases reported to RiverStone Health on Saturdays and Sundays will be included in Monday's case count.



4. Weekly Yellowstone County test positivity rate: Yellow (Trending: Worse)

Green <5; Yellow 5-10; Red >10 Currently: 9.94%

**Situation**: There was an increase in the positivity rate over this past week (08.01.2021-08.07.2021) compared to the previous week (07.25.2021-07.31.2021). The positivity rate has been above the threshold for red ten weeks in a row until week (12.06.2020-12.12.2020) and the again the week of (12.27.2020-01.02.2021). This indicator changes to yellow this week due to two weeks in a row of being in the yellow threshold.



Testing numbers are supplied by the State of Montana. The blue bars represent the total number of positive and negative COVID-19 tests each week in Yellowstone County, while the orange bars represent the number of positive cases in Yellowstone County. The solid red line indicates the weekly positivity rate, which equals the number of weekly positive tests divided by the total number of positive and negative tests conducted that week. The yellow dotted line indicates a positivity rate of 5%. The red dotted line indicates a positivity rate of 10%.







